

H.I.S. Hotel Holdings Hotel Lineup

変をホテル

Henn na Hotel Maihama Tokyo Bay



Cutting-edge hotel aiming for comfort and fun - A variety of advanced robots are here to greet you!

Henn na Hotel is the only hotel in the Maihama area manned by the world's leading robots. Robots throughout the hotel starting with the dinosaur robots in the front lobby, and the communication robot in the guest rooms, support a comfortable hotel stay.Come enjoy a never-before excitement and comfort.

Guest Room (Wi-Fi in all guest rooms and all guest rooms are nonsmoking) Total of 100 guest rooms



[Standard Twin]







Guest Room type	Size	Capacity	Number of guest rooms	Bed type	Bed size	Rates / per room
Standard Twin	18.5m²	$1\sim$ 3guests	50rooms	2beds, 1sofa bed	90cm×200cm (sofa bed is same size)	$228,000\-$ (2 adults in 1 room / Inclusive of Tax and Service Fees)
Standard Triple	23.5∼ 24.5㎡	1~4guests	40rooms	3beds, 1sofa bed	90cm×200cm (sofa bed is same size)	¥34,000~(3 adults in 1 room / Inclusive of Tax and Service Fees)
Corner Twin	26 m²	$1\sim$ 3guests	10rooms	2beds, 1sofa bed	90cm×200cm (sofa bed is same size)	30,500~(2 adults in 1 room / Inclusive of Tax and Service Fees)
						(as of April 2021)

Restaurant



Jurassic Diner

enul – Set Meal

Lawson's convenience store right in front of hotel. <Access by train> Approx. 20 minutes from Tokyo Station on Keiyo Line or Musashino Line / approx. 18-minute walk from JR Maihama Station / approx. 4 minutes by bus from JR Maihama Station

<Access by car>

Access

- (Japanese, Western and Chinese menu)
- 6.30 to 9.30

* Open only for breakfast

<Access by plane>

Limousine bus from Haneda Airport to Tokyo Disneyland about 50 minutes / Approx. 18-minute walk from Tokyo Disneyland • Limousine bus from Narita Airport to Tokyo Disneyland about 80 minutes / Approx. 18-minute walk from Tokyo Disneyland

Within walking distance from popular theme parks

Approx. 5 minutes from Urayasu Ramp on Shuto Expressway, Wangan Line

- 5-3-20 Fujimi, Urayasu, Chiba Prefecture 279-0043 TEL 050-5894-3737
- URL https://www.hennnahotel.com/maihama



The latest robots help

make your stay fun

A variety of robots work throughout the hotel. Both children and adults are sure to be amazed

here and make wonderful memorie p when visiting popular theme part tourist attractions in the area.

[Corner Twin]



Robot hotel - where cutting-edge robots greet you in a "Japanese" atmosphere

Cutting-edge dinosaur robots greet our customersin the lobby designed after a Japanese garden. Experience the fusion of "Japan" and "Robots", and enjoy a new hotel life that provides relaxation and convenience.

Guest Room (Wi-Fi in all guest rooms and all guest rooms are nonsmoking) Total of 100 guest rooms





【Standard Double Room】

[Twin Room]

Guest Room type	Size	Capacity	Number of guest rooms	Bed type	Bed size	Rates / per room
Standard Double Room	13.1 m ²	1~2guests	50rooms	1bed	140cm×195cm	$22,000\-$ (2 adults in 1 room / Inclusive of Tax and Service Fees)
Twin Room	15.9 m ²	1~2guests	21rooms	2beds	90cm×195cm	$\$25,000\-$ (2 adults in 1 room / Inclusive of Tax and Service Fees)
Deluxe Twin Room	18.7m²	1~3guests	29rooms	2beds, 1sofa bed	90cm×195cm (sofa bed is same size)	27,000 (2 adults in 1 room / Inclusive of Tax and Service Fees)
						(as of April 2021)

Restaurant



Ori-Ori 29 seats

[Morning] ONIGIRI Buffet [Daytime] Japanese soba [Morning] 6:30 to 10:00

(hotel guests only) [Daytime] 11:30 to 15:00 [Evening] Closed



*All pictures shown are for illustration purposes only.



Henn na Hotel Tokyo Nishi-Kasai

Inspired by Japanese gardens This fantastic space combines prehistorio cluding dinosaurs and ites, and a design based around nese style" inspired by Japan gardens, including a stone



[Deluxe Twin Room]

Access

Ideal location just 3-minute walk from

Nishi-Kasai Station on Tokyo Metro Tozai Line

<Access by train>

- Approx. 14 minutes from Otemachi Station to Nishi-Kasai Station on Tokyo Metro Tozai Line/ Approx. 3 minutes walk from Tokyo Metro Nishi-Kasai Station
- <Access by car>
- Approx. 9 minutes from Seshincho Exit on Shuto Expressway, Central Circular Route <Access by plane>
- Approx. 30 minutes from Haneda Airport to Toyocho Station on Airport Limousine Bus / Approx. 5 minutes from Toyocho Station to Nishi-Kasai Station on Tokyo Metro Tozai Line/ Approx. 3 minutes walk from Nishi-Kasai Station on Tokyo Metro Tozai Line
- Approx. 70 minutes from Narita Airport to Kasai Station on Airport Limousine Bus / Approx. 1 minutes from Kasai Station to Nishi-Kasai Station on Tokyo Metro Tozai Line
- Approx. 3 minutes walk from Nishi-Kasai Station on Tokyo Metro Tozai Line

5-4-7 Nishi-Kasai, Edogawa-Ku, Tokyo 134-0088 TEL 050-5894-3770

URL https://www.hennnahotel.com/nishikasai



夏渡 なホテル

Henn na Hotel Tokyo Akasaka

Henn na Hotel Tokyo Ginza



Our state of the art robot hotel welcomes guests from the five continents. Enjoy your stay in Tokyo at our modern facilities.

Henn na Hotel is the only hotel manned by the world's leading robots. Cutting-edge technology in the guest rooms supports a comfortable hotel stay. The bar at the lobby floor is the perfect scene for guests to gather in the morning and at night.

Guest Room (Wi-Fi in all guest rooms and all guest rooms are nonsmoking) Total of 98 guest rooms



13 m²

14.5m²

17.5∼ 19.6㎡

17.5 m²

1guest

~2guest

1~2guests

 $1\sim$ 3guests

Menul

33rooms

27rooms

9rooms

28rooms

Early birds dining 6.5

Breakfast light buffet

[Morning] 6:30 to 10:00

*Open only for breakfast

Capacity] 20 seats

[Deluxe Twin Room]

Double Room

Restaurant

Twin Room

Deluxe Single Room

Deluxe Twin Room



1bed

1bed

2beds

2beds, 1sofa bed

【Double Room】



State-of-the-art

robotic technology

All rooms are equipped with the trending "LG Styler

cleaning machine. We have introduced cutting-edge

gadgets, such as iRemocon, an AI-mounted in-roor note linked to the smartphone, to provide or guests with comfort and excitement.

Bed size	Rates / per room
140cm×195cm	26,000~(1 adults in 1 room / Inclusive of Tax and Service Fees)
160cm×195cm	\$27,500~(2 adults in 1 room / Inclusive of Tax and Service Fees)
90cm×195cm	29,000 (2 adults in 1 room / Inclusive of Tax and Service Fees)
90cm×195cm (sofa bed is same size)	30,500~(2 adults in 1 room / Inclusive of Tax and Service Fees)

(as of April 2021)

Access Prime location from Tsukiji and Ginza area

<Access by train>

- Approx. 2-minute walk from Exit 4 Shintomicho Station on Tokyo Metro Yurakucho Line / Approx. 5-minute walk from Exit 4 Tsukiji Station on Tokyo Metro Hibiya Line <Access by car>
- Approx. 1 minute from Ginza Exit on the Shuto Expressway(Inner and Outer Circular Routes) <Access by plane>
- Approx. 17 minutes from Haneda Airport to Hamamatsucho Station by Tokyo Monorail /
- Approx. 7 minutes rion harden rapid variables of the second by real points of a point of the second by real points of t
- Approx. 10 minutes by taxi from Tokyo City Air Terminal
 Approx. 54 minutes from Narita Airport Station to Tokyo Station on JR Narita Express / Approx. 5 minutes via JR Yamanote Line Yurakucho Station to Shintomicho Station on Tokyo Metro Yurakocho Line / Approx. 2-minute walk from Shintomicho station

2-2-1 Tsukiji, Chuo-Ku, Tokyo 104-0045

- TEL 050-5894-3771 URL https://www.hennnahotel.com/ginza



Easily access Tokyo, Shinjuku, Roppongi, Shibuya and Ginza from three stations within walking distance

"ECO LUXURY" To relax body and mind from hectic city life, we use a wealth of naturally inspired materials in our hotel, while retaining an urban atmosphere. Present-day Akasaka, literally the 'red slope', was formerly known as 'Akanezaka', due to the Akane plant cultivated there and later renamed 'Akasaka'. We use the color of the leaf veins of the 'Akane' plant to decorate our reception area and guest rooms.

Guest Room (Wi-Fi in all guest rooms and all guest rooms are nonsmoking) Total of 116 guest rooms





[LG Styler Room/Double]

Guest Room type	
Standard Semi Double	
G Styler Room/Semi Double	
LG Styler Room/Double	
Standard Twin	
LG Styler Room/Twin	
AYCOP FUTOCON Room/Twin	
G Styler Room/Twin Extra	
Deluxe Twin	

Size	Capacity	Number of guest rooms	Bed type	Bed size	Rates / per room
13.03 m ²	1~2guests	9rooms	1bed	140cm×195cm	33,000円~(2 adults in 1 room / Inclusive of Tax and Service Fees)
15.25∼ 21.46㎡	1~2guests	17rooms	1bed	140cm×195cm	34,000円~(2 adults in 1 room / Inclusive of Tax and Service Fees)
15.25∼ 21.46㎡	1~2guests	27rooms	1bed	160cm×195cm	36,000円~(2 adults in 1 room / Inclusive of Tax and Service Fees)
15.52∼ 16.35㎡	1~2guests	16rooms	2beds	100cm×195cm	52,000円~(2 adults in 1 room / Inclusive of Tax and Service Fees)
19.03∼ 20.26㎡	1~2guests	27rooms	2beds	100cm×195cm	54,000円~(2 adults in 1 room / Inclusive of Tax and Service Fees)
16.3m²	1~2guests	10rooms	2beds	100cm×195cm	55,000円 \sim (2 adults in 1 room / Inclusive of Tax and Service Fees)
17.36 m ²	1~3guests	9rooms	2beds, 1sofa bed	100cm×195cm (sofa bed is same size)	66,000円~(3 adults in 1 room / Inclusive of Tax and Service Fees)
22.98m²	1~3guests	1room	2beds, 1sofa bed	100cm×195cm (sofa bed is same size)	82,000円~(2 adults in 1 room / Inclusive of Tax and Service Fees)
				· · · · · · · · · · · · · · · · · · ·	(as of April 2021)

Restaurant



61 (29 counter seats, 32 table seats) [Breakfast] Buffet featuring 40 or more original dishes [Lunch] One-plate lunch [Dinner] Irish Pub [Morning] 6:30 to 10:00 [Daytime] 11:30 to 15:00 sed on Sat., Sun., and nationa holidays [Evening] 15:00 to 24:00

IRISH PUB "CRAIC"



Leveraging technology for a sounder sleep

ate in sleeping comfort, thanks to our world-first emperature control. Retaining



[Standard Semi-Double]



Hecess

Ideal for access from Akasaka.

- <Access by train>

 Tokyo Metro Namboku / Ginza lines "Tameike Sanno station" 4-minute walk from Exit 11.
 Chiyoda line "Akasaka station" 5-minute walk from Exit 5.
- Tokyo Metro Marunouchi / Ginza lines "Akasakamitsuke station" 8-minute walk from Exit10.
 (Akasaka 2-chome interchange before the intersection mark)

- <Access by car>

 Metropolitan Expressway Inner Circular Route, 6 minutes from likura Exit
- Access by plane>

 Approx. 13 minutes from Haneda Airport by Keikyu airport / Toei Asakusa lines to "Shimbashi station" / 4 minutes from "Shimbashi station" on the Tokyo Metro Ginza line to "Tameike Sanno station" / 4-minute walk from "Tameike Sanno station"
- From Narita Airport by Keisei Narita Airport Skyliner to "Keisei Ueno Station" in approx.45 minutes / Approx.4-minute walk from "Keisei Ueno station" to "Ueno station" / Approx.17 minutes from "Ueno station" on the Tokyo Metro Ginza line to "Tameike Sanno station" /Approx. 4-minute walk from "Tameike Sanno station



2-6-14 Akasaka, Minato-Ku, Tokyo 107-0052 TEL 050-5894-3782

URL https://www.hennnahotel.com/akasaka

Henn na Hotel Tokyo Hamamatsucho



We have introduced state-of-the-art technology, based on the themes of pleasant sleep and health, to create a pleasant healing experience for our guests.

"Good night, good morning!" The Phiten Floor, and a medical clinic focusing on good sleep and health, is now open. Guest Rooms are designed with a calming indigo color that suggests night, and accent colors that suggest sun flares. The functionality and comfort lead guests to a good night's rest and refreshed morning.

Guest Room (Wi-Fi in all guest rooms and all guest rooms are nonsmoking) Total of 118 guest rooms



【Tower view Deluxe Twin/ high floor】



[Standard Twin Room]

[StandardSemi-Double Room] [Phiten/Single]

23,000円~(2 adult in 1 room / Inclusive of Tax and Service Fees)

26,000円 \sim (2 adult in 1 room / Inclusive of Tax and Service Fees) 18.000円~(1 adult in 1 room / Inclusive of Tax and Service Fees)

20,500円~(2 adult in 1 room / Inclusive of Tax and Service Fees) 22.000円~(2 adult in 1 room / Inclusive of Tax and Service Fees)

20,000円~(1 adult in 1 room / Inclusive of Tax and Service Fees)

24.000円~(2 adult in 1 room / Inclusive of Tax and Service Fees)

25,000円~(2 adult in 1 room / Inclusive of Tax and Service Fees)

26,000円 \sim (2 adult in 1 room / Inclusive of Tax and Service Fees)

19,000円~(1 adult in 1 room / Inclu

Introducing the

Phiten Room!

By impregnating the wallpaper and carpets

with Aqua Titan, Phiten's water-soluble meta

th Phiten technology that can help gue

achieve a relaxed mental a

logy, we have created a space infuse

Guest Room type	Size	Capacity	Number of guest rooms	Bed type
[Phiten] Single	$12.0 \sim 12.24 \text{m}^2$	1guest	3 rooms	1 bed
[Phiten] Semi-Double	11.54~12.29 m ²	$1\sim 2$ guests	6 rooms	1 bed
[Phiten] Twin	19.2 m ²	$1\sim 2$ guests	1 room	2 beds
Standard Single Room	$12.0 \sim 12.24 \text{m}^2$	1guest	27 rooms	1 bed
Standard Semi-Double Room	11.54~12.29 m ²	$1\sim 2$ guests	57 rooms	1 bed
Standard Twin Room	19.2 m ²	$1\sim 2$ guests	8 rooms	2 beds
[Tower view] Single/High Floor	$12.0 \sim 12.24 \text{m}^2$	1guest	4 rooms	1 bed
[Tower view] Semi Double/High Floor	11.54~12.29 m ²	$1\sim 2$ guests	6 rooms	1 bed
[Tower view] Twin/High Floor	19.2 m ²	$1\sim 2$ guests	3 rooms	2 beds
【Tower view】 Deluxe Twin/High Floor	$17.85 \sim 24.14 \text{m}^2$	$1\sim3$ guests	3 rooms	2 beds,1 sofa bed

Restaurant



*All pictures shown are for illustration purposes on

CRAIC Irish Pub

22 seats [Breakfast] Japanese-Western style buffet [Evening] Irish pub [Breakfast] 6:30 to 10:00 [Evening] 17:00 to 24:00 *Closed on Sunday and Public holidav

	1	\sim			
1	7	ĊĊ	e	ss	

Prime location in Hamamatsucho area

- <Access by train>

 Approx. 1-minute walk from Toei Asakusa Line/ Oedo Line Daimon Station B4 exit
- Approx. 2-minute walk from JR Hamamatsucho North Exit

120cm×195cm

140cm×195cm

100cm×195cm

120cm×195cm 140cm×195cm

100cm×195cm

120cm×195cm

140cm×195cm

100cm×195cm

100cm×195cm

- <Access by car> Approx. 2 minutes from Shuto Expressway Inner Circular Route "Shiodome Entrance"
- <Access by plane>
- Approx. 20 minutes from Haneda Airport to Hamamatsucho Station by Tokyo Monorail /
- Approx. 3-minute walk from Hamamatsucho Station North Exit
- Approx. 36 minutes from Narita Airport to Nippori station by Keisei Skyliner / Approx. 18 minutes from Nippori Station to Hamamatsucho Station by JR Yamanote Line/ Approx. 2-minute walk from Hamamatsucho Station North Exit

1-24-11 Hamamatsucho, Minato-Ku, Tokyo 105-0013

- TEL 050-5894-3781 URL https://www.hennnahotel.com/hamamatsucho/



(as of April 2021)

夏渡 なホテル

Henn na Hotel Tokyo Haneda



The popular robot hotel is opening in Haneda.

"A place to rest your wings." Introducing a new hotel with state-of-the-art robot and technology just 10 minutes from Haneda Airport by free shuttle bus. The highly entertaining performances using dinosaur robots and digital images create a new, fun hotel experience.

Guest Room (Wi-Fi in all guest rooms and all guest rooms are nonsmoking) Total of 200 guest rooms





[Theater Room Twin Extra]

【LG Styler Room/Triple】

Guest Room type	Size	Capacity	Number of guest rooms	Bed type	Bed size	Rates / per room
Standard Semi-Double	12.32 m ²	1∼2 guests	15 Rooms	1 bed	140cm×195cm	24,000円~(2 adult in 1 room / Inclusive of Tax and Service Fees)
Theater Room/Semi-Double	14.95m ²	1∼2 guests	5 Rooms	1 bed	$140 \mathrm{cm} imes 195 \mathrm{cm}$	26,000円~(2 adult in 1 room / Inclusive of Tax and Service Fees)
Theater Room/Twin	18.01~18.34m	1∼2 guests	60 Rooms	2 beds	100cm×195cm	30,000円~(2 adult in 1 room / Inclusive of Tax and Service Fees)
Theater Room/Twin Extra	21.62 m ²	1∼3 guests	5 Rooms	2 beds,1 sofa bed	100cm×195cm (sofa bed is same size)	31,000円~(3 adult in 1 room / Inclusive of Tax and Service Fees)
【LG Styler Room】 Semi Double	14.0 m ²	1∼2 guests	45 Rooms	1 bed	140cm×195cm	25,000円~(2 adult in 1 room / Inclusive of Tax and Service Fees)
[LG Styler Room] Double	16.0 m ²	1∼2 guests	5 Rooms	1 bed	$160 \mathrm{cm} \times 195 \mathrm{cm}$	27,000円~(2 adult in 1 room / Inclusive of Tax and Service Fees)
[LG Styler Room] Twin	16.0 m ²	1∼2 guests	56 Rooms	2 beds	100cm×195cm	29,000円~(2 adult in 1 room / Inclusive of Tax and Service Fees)
[LG Styler Room] Triple	24.18m ²	1∼4 guests	4 Rooms	3 beds,1 sofa bed	100cm × 195cm (sofa bed is same size)	38,500円~(3 adult in 1 room / Inclusive of Tax and Service Fees)
RAYCOP FUTOCON Room/Twin	18.60 m ²	1∼2 guests	5 Rooms	2 beds	100cm×195cm	30,000円~(2 adult in 1 room / Inclusive of Tax and Service Fees)
				0.5		(as of April 202

Restaurant



international buffet [Morning] 5:30 to 10:00 * Open only for breakfast

Japanese cuisines &

Early birds dining 5.5

80 seats

*All pictures shown are for illustration purposes only

07

Cutting-edge technology makes your stay fun

From the moment you step into the notel, you'll experience a new world vith performances by dinosaur robot and 3D digital images



[Theater Room Semi-Double] [LG Styler Room/Double]



Access

Convenient access to Haneda Airport!

<Access by train:

- · Approx. 6-minute walk from Keikyu Airport Line "Otorii Station", East Exit
- <Access by car>
- Approx. 5 minutes from Metropolitan Expressway No. 1 Haneda Route, "Haneda Exit" <Access by plane>
- Approx. 4 minutes from Haneda Airport to "Otorii Station"
- Approx. 9 minutes from Narita Station to "Otorii Station" East Exit
 Approx. 95 minutes from Narita Station to "Otorii Station" by Keisei Narita Airport Line Narita Sky Access / Approx. 6-minute walk from "Otorii Station" East Exit
- 2-11-18 Higashikojiya Ota-Ku, Tokyo 144-0033 TEL 050-5894-3783

URL https://www.hennnahotel.com/haneda/



芝友 なホテル

Henn na Hotel Tokyo Asakusabashi



The robot hotel is now open in an ideal location, just two minutes walk from Asakusabashi station. Access has never been more convenient - only an hour or so from either Haneda or Narita Airport.

Set in blue - the color of the sea connecting the five continents and the sky - and like fish who swim among all five continents and birds migrating which way - our hotel space welcomes global visitors.

12.75~13.0 m²

12.75~13.0m²

17.0~17.25 m²

17.0~17.25m² 1~2 guests

12.75m²

1~2 guests

1~2 guests

1~2 guests

1~3 guests

63 seats

Indian dishes

[Evening] Closed

eservation.)

[Morning] 6:30 to 10:00

[Daytime] 11:30 to 15:00

(However, the restaurant can be chartered for

groups of eight persons or more with an advance

ine and Indian cuisine buffer)

Guest Room (Wi-Fi in all guest rooms and all guest rooms are nonsmoking) Total of 145 guest rooms



3 rooms

39 rooms

20 rooms

51 rooms

19 roo



1 hed

1 bed

2 beds

2 beds

2 beds, sofa bed

Access

<Access by train>

<Access by car>

Tel: 050-5894-3780

"Asakusabashi station"

1-10-5 Asakusabashi, Taito-Ku, Tokyo 111-0053

URL https://www.hennnahotel.com/asakusabashi





Be the first to try out

new ideas and products!

We've collaborated with Japan's

largest cloud funding service

"Makuake", so guests can try ingenious Makuake products.

An ideal sightseeing base, just two minutes walk from Asakusabashi station.

Approx. 2 minutes from JR "Akihabara station" via JR Sobu line to "Asakusabashi station", then approx. 2 minutes on foot.

(Or approx. 15 minutes' walk from JR "Akihabara Station")

• Approx. 2 minutes' walk from Asakusabashi station on the Toei Asakusa line.

express / then approx. 2 minutes' walk from "Asakusabashi station"

[Standard Single]

Rates / per ¥24.000 ~(1 adult in 1 room / Inclusive of Tax and Service Fees) 140cm×195cm 140cm×195cm 100cm×195cm 100cm×195cm 100cm×195cm

¥36.000 ~(2 adults in 1 room / Inclusive of Tax and Service Fees) ¥44,000 ~(2 adults in 1 room / Inclusive of Tax and Service Fees) ¥52.000 ~(2 adults in 1 room / Inclusive of Tax and Service Fees) ¥54.000 ~(2 adults in 1 room / Inclusive of Tax and Service Fees) ¥66,000 ~(3 adults in 1 room / Inclusive of Tax and Service Fees)

(as of April 2021)

• Metropolitan Expressway (No. 6 Mukojima route). Approx. 15 minutes from the 'Ryogoku junction'

Approx. 3 minutes from "Asakusa station" to "Asakusabashi station" / 2 minutes' walk from

<Access by plane>

Approx. 31 minutes from Haneda Airport to "Asakusabashi station" by Keikyu Airport line

• Approx. 1 hour from Narita Airport to Asakusa station by "Keikyu Sky Access Line" /



from Sensoji Temple and Kaminarimon Gate Asakusa-a town in the shitamachi area of Tokyo (the area of eastern downtown Tokyo). It delivers unique entertainment spaces combining a Japanese atmosphere and cutting-edge technologies, such as light holograms. Also, functional guestrooms will provide you with a comfortable hotel experience [Japanesque Twin Room]

ot Room type	0120	Capacity	Transfer of Sacor Looms	Deatype
oom	11.8m²	1 guest	10 rooms	1 bed
d Double Room s available in 17 rooms)	16.7∼ 16.9㎡	1–2 guests	27 rooms	1 bed
d Twin s available in 42 rooms)	15.2∼ 17.5㎡	1–2 guests	77 rooms	2 beds
que Twin Room	17.2∼ 17.8㎡	1-2 guests	50 rooms	2 beds
ſwin Room	20∼ 20.5m²	1–2 guests	26 rooms	2 beds
tra	21.8∼ 22.5㎡	1-3 guests	19 rooms	2 beds and 1 sofa b
Suite Room	31.9m ²	1-4 guests	3 rooms	3 beds
Suite Room	35.7m ²	1-3 guests	5 rooms	2 beds and 1 sofa b

Restaurant







Guest Room type	Size	Capacity	Number of guest rooms	Bed type
Single Room	11.8m²	1 guest	10 rooms	1 bed
Standard Double Room (LG styler is available in 17 rooms)	16.7∼ 16.9㎡	1–2 guests	27 rooms	1 bed
Standard Twin (LG styler is available in 42 rooms)	15.2∼ 17.5㎡	1–2 guests	77 rooms	2 beds
Japanesque Twin Room	17.2∼ 17.8㎡	1-2 guests	50 rooms	2 beds
Deluxe Twin Room	20∼ 20.5㎡	1–2 guests	26 rooms	2 beds
Twin Extra	21.8∼ 22.5㎡	1-3 guests	19 rooms	2 beds and 1 sof
Family Suite Room	31.9m ²	1-4 guests	3 rooms	3 beds
Corner Suite Room	35.7m²	1-3 guests	5 rooms	2 beds and 1 sof
*LG styler is available in the Delux Twin Room and	higher grade r	ooms		

Early Birds Dining 6.5

114 seats

h] Intercontinental buffet

[Morning] 6:30 to 10:00 [Daytime] 11:30 to 14:30 Only on weekdays. [Evening] Bat's Man lounge and bar 18:00 to 23:00 Capacity: 13 seats

Restaurant

Standard Single

Standard Double

Standard Twin

[LG Styler Room] Double

[LG Styler Room] Twin

[LG Styler Room] Twin Extra 17.25m^{*}



Twi Fam Cor

Henn na Hotel Tokyo Asakusa-tawaramachi

Access

- Great location, 3-minute walk from
- Tokyo Metro Ginza Line Tawaramachi Station <Access by train>
- 2-minute walk from Tokyo Metro Ginza Line Tawaramachi Statior
- 9-minute walk from the exit A2a of Asakusa Station
- <Access by car>
- About 5 minutes from Ueno IC on the Shuto Expressway Route 1
- <Access by plane>
- The Keisei Narita Sky Access from Narita Airport to Asakusa Station for about 58 minutes, walk 9 minutes from exit A2a
- About 24 minutes direct access from Haneda Airport to Kuramae Station by the Keikyu Airport Line, walk about 8 minutes from exit A4
- 3-19-8 Kotobuki, Taito-ku, Tokyo 111-0042 Tel. 050-5210-5250

URL https://www.hennnahotel.com/asakusa-tawaramachi/



夏渡 なホテル

Henn na Hotel Osaka Shinsaibashi



Popular robot hotel is opening in Osaka at a prime location just a short walk from Shinsaibashi Station CRYSTA Nagahori Kita Exit 7. Enjoy great access to popular tourist spots including Dotonbori, Tsutenkaku, and the Osaka Shopping Areas.

The smart yet welcoming guest rooms ensure a comfortable stay.

Guest Room (Wi-Fi in all guest rooms and all guest rooms are nonsmoking) Total of 90 guest rooms



Siz

15.62m²

16.47 m²

17.66 m²

16.14~16.54m

[Double Room]

Double Room

Twin Room

Guest Room ty

Hollywood Twin Room

LG Styler Twin Room

Restaurant



9 rooms

19 rooms

49 rooms

10 rooms

【Hollywood Twin Room】

1~2 guests

1~2 guests

1~2 guests

1~2 guests

【Twin Room】

[LG Styler Twin Room]

Rates / ner

Robot Orchestra

A Robot Orchestra made up of 19

RoBoHoNs performs in time with

uniquely Japanese 3D visuals,

g features such as blizzards alling cherry blossoms and olding fans

5cm	¥20,000 ~(2 adults in 1 room / Inclusive of Tax and Service Fees
icm	¥20,000 ~(2 adults in 1 room / Inclusive of Tax and Service Fees
cm	¥22,000 ~(2 adults in 1 room / Inclusive of Tax and Service Fees
icm	¥24,000 ~(2 adults in 1 room / Inclusive of Tax and Service Fees

(as of April 2021)



*All pictures shown are for illustration purposes only

F

Restaurant

Miyako Coffee

84seats (60 Indoor seats, 24 terrace seats,

- Breackfast : Buffet Cafe : Right Meal
- Morning: 7:00~10:30 Cafe : 11:00~20:00

6seats	
22 Indoor seats, 24 terrace seats,)	

enul Breakfast : Buffet Lunch~Evening : Noodle

Molly's The Asian Noodle

Morning: 7:00~10:30 Lunch~Evening : 11:30~17:00 Dinner : Closed

Access

Bed si

154cm×195

90cm×195

97cm×195

90cm×195

1 bed

2 beds

2 beds

2 beds

Prime location just a 1-minute walk from Shinsaibashi Station

- <Access by train> Approx.13 minutes from "Shin Osaka Station" to "Shinsaibashi Station" by Osaka Metro Midosuji Line / Approx. 1 minute walk
- from "Shinsaibashi Station" CRYSTA Nagahori Kita Exit 7
- - <Access by car> Approx, 8 minutes from Hanshin Expressway Route 1 " Minatomachi
 - <Access by plane>
 - Approx. 30 minutes from Osaka Itami Airport to "Namba Station" by limousine bus "Itami Airport Line Namba Station, JR Namba (OCAT)" / Approx. 2 minutes from "Namba Station" to "ShinsaibashiStation" by Osaka Metro Midosuji Line
 - Approx. 34 minutes from Kansai International Airport to "Tennoji Station" by Airport Express HARUKA / Approx. 8 minutes from "Tennoji Station" to "Shinsaibashi Station" by Osaka Metro Midosuji Line
 - 5-2, 3-chome Minami Senba, Chuo-ku, Osaka 542-0081 TEL 050-5576-8350
 - URL https://www.hennnahotel.com/shinsaibashi/



*All pictures shown are for illustration purposes only



Guest Room (Wi-Fi in all guest rooms and all guest rooms are nonsmoking) Total of 100 guest rooms





[RoBoHoN Room/ Twin]

Guest Room type	Size	Capacity	Number of guest rooms	Bed type	Bed size	Rates / per room
Twin Room	16.66∼ 17.1 m ²	1∼2 guests	84 rooms	2 beds	97cm×195cm	24,000円~(2 adults in 1 room / Inclusive of Tax and Service Fees)
RoBoHoN/ Twin	16.66∼ 17.1 m ²	1∼2 guests	14 rooms	2 beds	97 cm $ imes 195$ cm	28,000円~(2 adults in 1 room / Inclusive of Tax and Service Fees)
RoBoHoN/ Twin Extra	23.8m ²	2∼3 guests	1 room	2 beds, 1 sofa bed	97 cm × 195 cm (sofa bed 92 cm × 181 cm)	35,000円~(3 adults in 1 room / Inclusive of Tax and Service Fees)
						(as of April 202

Henn na Hotel Osaka Namba (famaly Osaka Nishi Shinsaibashi)



[RoBoHoN Room/ Twin Extra]

Access

Prime location just 5-minute walk from Shinsaibashi Station

<Access by train>

- Approx. 13 minutes from "Shin Osaka Station" to "Shinsaibashi Station" by Osaka Metro Midosuji Line / Approx. 5-minute walk from "Shinsaibashi Station" Exit No. 7 <Access by car>
- Approx. 5 minutes from Hanshin Expressway Route 1 " Minatomachi "
- <Access by plane>
- Approx. 30 minutes from Osaka Itami Airport to "Namba Station" by limousine bus "Itami Airport Line Namba Station, JR Namba (OCAT)" / Approx. 2 minutes from "Namba Station" to "Shinsaibashi Station" by Osaka Metro Midosuji Line
- Approx. 34 minutes from Kansai International Airport to "Tennoji Station" by Airport Express HARUKA / Approx. 8 minutes from "Tennoji Station" to "Shinsaibashi Station" by Osaka Metro Midosuji Line

10-16, 2-chome Nishishinsaibashi, Chuo-ku, Osaka 542-0086 TEL 050-5576-8355

URL https://www.hennnahotel.com/nishishinsaibashi/



変なホテル

Henn na Hotel Kyoto Hachijoguchi Eki-mae



Henn na Hotel

Kansai Airport

Located close to Kansai Airport with free shuttle bus service provided from the airport to the hotel. Equipped with ocean view rooms, naturalhot spring spa, and a Japanese restaurant

The hotel is located within 15 minutes by car and one station by train from Kansai International Airport. There is a free shuttle bus service between the airport and the hotel. It also has a parking lot. The ocean view natural hot spring spa Aquaignis Kansai Airport Senshu Onsen is available to all hotel guests free of charge. The Japanese restaurant Seian Kyomachibori Rikyu overseen by a Kyomachibori Rikyu was awarded one star by the Michelin Guide

Guest Room (Wi-Fi in all guest rooms and all guest rooms are nonsmoking) Total of 98 guest rooms



[RoBoHoN Room/ Twin Bayfront]





 u^{l} Natural hot spring spa and

Japanese restaurant with a lovely view

[Phiten Room]

Guest Room Type	Size	Capacity	Number of guest rooms	Bed type	Bed size	Rates/ per room
[Phiten Room] Twin	18.1 m ²	1~2 guests	19 rooms	2 beds	100cm×195cm	$\$25,\!000$ ~(2 adults in 1 room / Inclusive of Tax and Service Fees)
[RoBoHoN Room] Twin Bayfront	18.1 m ²	1~2 guests	36 rooms	2 beds	100cm×195cm	$\$30,\!000$ ~(2 adults in 1 room / Inclusive of Tax and Service Fees)
【Theater Room】 Twin	18.1 m ²	1~2 guests	15 rooms	2 beds	100cm×195cm	25,000 (2 adults in 1 room / Inclusive of Tax and Service Fees)
【Theater Room】 Twin Extra	18.1 m ²	2~3 guests	28 rooms	2 beds, 1 sofa bed	100cm×195cm (sofa bed 90cm×195cm)	$\pm 27,000$ ~(3 adults in 1 room / Inclusive of Tax and Service Fees)
						(as of April 2021)

Restaurant



%All pictures shown are for illustration purposes only

Seian kyomachibori rikyu

- ty] 54 seats (Private rooms are also available)
- Breakfast: Japanese Set Meal Lunch/ Dinner: Japanese
- Morning: Weekday/7:00~9:00 Weekend and public holidays/6:30~9:00 Daytime: 11:00 to 14:30 Evening: 17:00 to 21:00

Access

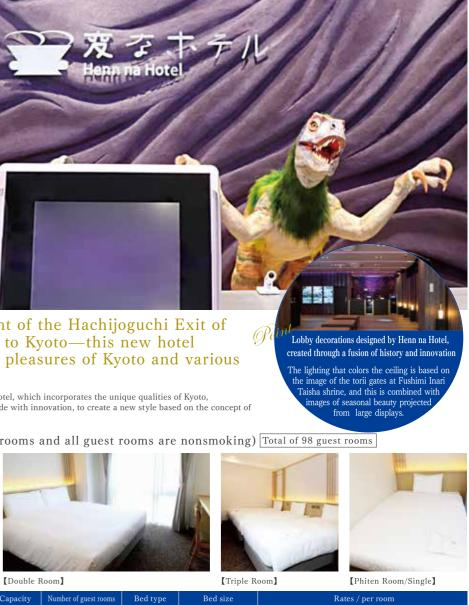
- 15 minutes by car from Kansai Airport and 10 minutes on foot from Rinku Town Station
- $\langle Access \ by \ train \rangle$
- About 10 minutes on foot from Rinku Town Station on the JR Kansai Airport Line/ Nankai Dentetsu Line $\langle Access by car \rangle$
- About 15 minutes from the Izumisano South Exit of the Hanshin Expressway 4, Bayshore Route
- (Access by plane)
- About 15 minutes by free shuttle bus from Kansai Airport
- About 6 minutes from Kansai Airport to Rinku Town Station on the JR Kansain Airport Line/ About 10 minutes on foot from Rinku Town Station
- 1-23 Rinku-orai-kita, Izumisano-city, Osaka 598-0048 Tel: 050-5210-5300 URL https://www.hennnahotel.com/kansai-airpor





elements of Japanese style.





	01	ıb	le	R

Guest Room type	Size	Capacity	Number of guest rooms	Bed type	Bed size	Rates / per room
【Phiten Room】 Single	11.64~ 12.52m ²	1 guest	4 rooms	1 bed	140cm×195cm	¥30,000~(1 adult in 1 room / Inclusive of Tax and Service Fees)
[Phiten Room] Double	20.11 m ²	1~2 guests	2 rooms	1 bed	154cm×195cm	¥34,000~(2 adults in 1 room / Inclusive of Tax and Service Fees)
[Phiten Room] Twin	18.75~ 21.83㎡	1~2 guests	20 rooms	2 beds	110cm×195cm	\$36,000~(2 adults in 1 room / Inclusive of Tax and Service Fees)
Double Room	20.11 m ²	1~2 guests	6 rooms	1 bed	154cm×195cm	33,000~(2 adults in 1 room / Inclusive of Tax and Service Fees)
Twin Room	18.75~ 21.83㎡	1~2 guests	61 rooms	2 beds	110cm×195cm	34,000~(2 adults in 1 room / Inclusive of Tax and Service Fees)
Triple Room	24.18m²	1~3 guests	5 rooms	3 beds	100cm×195cm	45,000~(3 adults in 1 room / Inclusive of Tax and Service Fees)
				~		(as of April 2021)

Restaurant



Molly's The Craft Kitchen 54seats

- Breakfast : Buffet Lunch~Dinner : Amelican Diner
- Morning: 7:00~11:00 Daytime : 11:30~15:00 Dinner : 18:00~22:00

%All pictures shown are for illustration purposes only

Access

Prime location 2-minute walk from Kyoto Station Hachijoguchi Exit

 $\langle Access by Train \rangle$

• 2-minute walk from Kyoto Station Hachijoguchi Exit

 $\langle Access by car \rangle$

- About 12 minutes from Kyoto Minami IC on the Meishin Expressway
- (Access by plane)

- From Osaka International Airport, take the Limousine Bus bound for Kyoto Hachijoguchi to Kyoto Hachijoguchi (approx. 55 minutes) and then walk for 2 minutes
 From Kansai International Airport, take the Limousine Bus bound for Kyoto Hachijoguchi to Kyoto Hachijoguchi (approx. 90 minutes) and then walk for 2 minutes
 From Kansai International Airport, take the JR Haruka Limited Express No. 20 to Kyoto Station (approx. 80 minutes) and then walk for 2 minutes from Kyoto Station Hachijoguchi Exit

nocho, Higashikujo, Minami-ku, Kyoto-shi, Kyoto Prefecture, 601-8004 TEL 050-5576-8390

URL https://www.hennnahotel.com/kyoto-hachijoguchi/



夏夜 なホテル

変なホテル

Henn na Hotel Nara



2-minute walk from Kintetsu Nara Station and walking distance from Todaiji Temple and Nara Park. The design of the hotel represents the history and nature of Nara with cutting-edge technology.

The hotel has introduced light holographic technology to the check-in at the reception,

and you can enjoy it as soon as you enter the hotel.

This is the first hotel in the world that uses Phiten Water, supported by top athletes from all over the world, across the entire hotel building, and has installed mattresses uniquely developed by Francebed, which provides sound sleep.

Guest Room (Wi-Fi in all guest rooms and all guest rooms are nonsmoking) Total of 104 guest rooms



14.9-15.0 m²

17.9-21.2 m²

21.0 m²

23.3– 25.8 m²

2 guests

2 guests

2 guests

3 guests

39.7 m² 4 guests

[Superior Twin Room]

Double Room

Standard Twin Room

Superior Twin Room

Twin Extra Room

Four-Person Room



154 cm x

110 cm x

110 cm x

110 cm x 100 cm x

110 cm x



14 rooms

38 roor

40 rooms

6 rooms

5 rooms



0

[Four-Person Room]

size	Rates/ per room
195 cm	\$26,000-(2 adults in 1 room inclusive of tax and service fees)
195 cm	¥30,000- (2 adults in 1 room inclusive of tax and service fees))
195 cm	¥32,000- (2 adults in 1 room inclusive of tax and service fees)
195 cm/ 200 cm	¥34,000- (3 adults in 1 room inclusive of tax and service fees)
195 cm	¥60,000– (4 adults in 1 room inclusive of tax and service fees)

r the first time in the world

Baggage Keeper has been installed in the

all out to staff to check luggage and

can take them in and out

lobby. Hotel guests do not need to

(as of April 2021)

Restaurant



*All nictures shown are for illustration purposes only.

OTENKI PARLOR

- 54 seats (44 seats inside, 10 seats on the terrace)
- Breakfast: Western plate Lunch/ Cafe: Cafe restaurant

1 bed

2 beds

2 beds

2 beds/1 sofa bed

4 beds

Morning: 7:00 to 10:00 Daytime: 11:00 to 14:00 Cafe: 10:00 to 11:00/ 14:00 to 18:00

Access

Convenient location within a 2-minute walking distance from Kintetsu Nara Station

- Access by train>
 Approx. a 2-minute walk from Exit 6 of Kintetsu Nara Station. Approx. a 12-minute walk from East Exit of JR Nara Station.
 Access by Car>
- Approx. a 15-minute drive from Keinawa Expresswav Kizu IC outbound exit
- Approx. a 13-iminute drive from Reinawa Expresswa? Kizu ic outbound exit
 Access by plane>
 Approx. 33 minutes for Tennoji Station by JR Limited Express Haruka/ Approx. 33 minutes for Tennoji Station to Nara Station by Yamatoji Rapid Service, Approx. 12 minute walk from the Nara Station East Exit.
- Approx. 60 minutes to Kintetsu Nara Station by Itami Airport Limousine. Approx. 2 minute walk from the B13 Exit of Kintetsu Nara Station.

46-1 Takama-cho, Nara City, Nara 630-8241 TEL 050-5210-9999 URL https://www.hennnahotel.com/nara/





Cutting edge hotel featuring comfort and fun Our latest robots are here to greet you!

Come enjoy a never-before excitement and comfort.



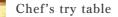


Guest Room type	Size	Capacity	Number of guest rooms	Bed type	Bed s
Standard Twin	25.75 m ²	2~3 guests	80 rooms	2 beds, 1 sofa bed	120cm> (sofa bed 90
Standard Twin	28.64m ²	4 guests	8 rooms	2 beds, 2 sofa beds	120cm> (sofa bed 90
Standard Triple	28.64 m ²	2~3 guests	8 rooms	3 beds	120cm>
Deluxe Twin	40.63m ²	2~4 guests	2 rooms	2 beds, 2 sofa beds	120cm> (sofa bed 90
Dog Room	25.75 m ²	1~3 guests	2 rooms	2 beds, 1 sofa beds	120cm> (sofa bed 90

Restaurant

STEAK AND GRILL

CHEF'S TRY TABLE



city] 216 seats (100 indoor seats, 36 terrace seats, 80 inner court seats) [Morning] Japanese-Western buffet [Daytime/evening] Italian Grill Course [Morning] 7:00 to 10:00 [Daytime] 11:00 to 15:30 [Evening] 18:00 to 21:00 [Bar time] 21:00 to 23:00

(Only on Saturdays and during peak periods)

15

Henn na Hotel Laguna Ten Bosch

 $1 \times 200 \text{ cm}$ 40,000~(3 adults in 1 room inclusive of tax and service fees) ×200cm 0cm×200cm) ¥44,000~(2 adults in 1 room inclusive of tax and service fees) 1×200cm 0cm×200cm) $\pm40,000{\sim}(3\text{ adults in }1\text{ room inclusive of tax and service fees})$

(as of April 2021)

Hecess

Located within the Lagunasia Theme Park

<access by="" train=""></access>	
 From Nagoya … 	JR Nagoya Station - (Rapid train) - JR Gamagori Station (approx. 40 minutes)
	 Free shuttle bus (approx. 15 minutes)
 From Shizuoka … 	· JR Hamamatsu Station - (Local train) JR Toyohashi Station (approx. 35 minutes)
	- (Local train) JR Mikawa - Otsuka Station (approx. 15 minutes) - Local bus from
	Mikawa-Otsuka Station (approx. 10 minutes)
<access by="" car=""></access>	
 From Nagoya … 	From Tomei Expressway Otowa-Gamagori IC, take Route 247 Central bypass
8-2	via Orange Road. Travel straight.
	Otowa-Gamagori IC - Laguna Ten Bosch approx. 20 minutes [approx. 12km]
Erom Shimuola	• From Tomei Expressway Tovokawa IC, take National Rt. 151 and follow
 FIOIII SIIIZUOKa 	
	signs to ,Laguna Ten Bosch.
	Toyokawa IC - Laguna Ten Bosch approx. 35 minutes [approx. 17km]
<access by="" plane=""></access>	
	ernational Airport - (Meitetsu Airport Limited Express) - Kanayama Station (approx. 30 minu
	individual in port (include a limport annual and a special

Ontoo Certaian international rules ("international rules of an international structures") - Free shuttle bus (approx. 15 minutes)
 Nagoya Airport - (Nagoya airport Expressway) - Kanayama Station (approx. 30 minutes) - (JR Tokaido Line: Rapid train) Gamagori Station (approx. 40 minutes) - Free shuttle bus (approx. 15 minutes)

1-4-1 Kaiyo-cho, Gamagori, Aichi 443-0014 TEL 0570-097-117 (Daily 9:00-16:00) URL https://www.hennnahotel.com/lagu



夏渡 なホテル

Henn na Hotel Kanazawa Korinbo



Located in Korinbo, the busiest downtown area and one of the largest business districts in Kanazawa. The hotel represents the traditional culture of Ishikawa Prefecture using the latest technologies.

Kenrokuen Garden and 21st Century Museum of Contemporary Art, Kanazawa, are within walking distance, and the hotel offers a convenient location for both leisure and business.Kagayuzen patterns created by a video made with projection mapping techniques create beautiful atmosphere in the lobby, and the hotel provides a restaurant incorporating Kagamizuhiki design and Japanesque rooms with beds located on a raised floor producing a Japanese atmosphere.

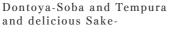
Guest Room (Wi-Fi in all guest rooms and all guest rooms are nonsmoking) Total of 131 guest rooms



[Japanesque Twin Room]		[Four-Person Room]					
Guest Room type	Size	Capacity	Number of guest rooms	Bed type	Bed size		
Double Room	16.33∼ 17.21 m ²	1–2 guests	12 rooms	1 bed	160cm×195cm		
Standard Twin Room	16.96∼ 17.7㎡	1-2 guests	35 rooms	2 beds	110cm×195cm		
Superior Twin Room	19.71 m ²	1-2 guests	23 rooms	2 beds	120cm×195cm		
Japanesque Twin Room	19.73∼ 20.58㎡	1–2 guests	43 rooms	2 beds	120cm×195cm		
Japanesque Triple Room	20.08∼ 20.26m ²	2–3 guests	15 rooms	3 beds	100cm×195cm		
Four-Person Room	31.74 m ²	3-4 guests	3 rooms	4 beds	120cm×195cm		

Restaurant





Capacity] 62 seats

- Breakfast: Japanese Set Meal Lunch: Japanese and Soba noodles Dinner: Japanese and Soba noodles (a la carte menu available)
- Morning: 6:30 to 10:00 Daytime: 11:30 to 15:00 Evening: 17:30 to 22:00



[Japanesque Triple Room] [Superior Twin Room]

Space incorporating

Ishikawa's tradition

chnology and Notohiba (Cup

ate a comfortable Japanese s

bers from Ishikawa, and the Kutani-w

nal culture, including Kagay

 $$25,000 \sim (2 \text{ adults in } 1 \text{ room inclusive of tax and service fees})$ m×195cm ¥30.000 \sim (2 adults in 1 room inclusive of tax and service fees) $35.000 \sim (2 \text{ adults in 1 room inclusive of tax and service fees})$ m×195cm ¥40,000 \sim (2 adults in 1 room inclusive of tax and service fees) m×195cm ¥43,000 \sim (3 adults in 1 room inclusive of tax and service fees)

 $\pm 50,000 \sim (4 \text{ adults in } 1 \text{ room inclusive of tax and service fees})$



- Located in Korinbo, the central area of Kanazawa, about 10 minutes by bus from Kanazawa Station.
- Access by public transport
 About 10 minutes by bus leaving from bus stops 8 and 9 at the East Gate bus terminal of JR Kanawaza Station.Get off at Korinbo and then walk for about 2 minut
- $\langle Access \ by \ car \rangle$
- About 20 minutes from Kanazawa West IC on the Hokuriku Expressway ⟨Access by plane⟩
 ●About 55 minutes to Korinbo from Komatsu Airport by
- airport shuttle bus and about 6-minute walk from Korinbo on foot.
- 1-2-32 Korinbo, Kanazawa-city, Ishikawa 920-0961 TEL 050-5210-5310

URL https://www.hennnahotel.com/kanazawa-korinbo



(as of April 2021)



Within a 30-second walking distance from and adjacent to JR Komatsu Station OP . Features check-in with light holographic technology and 1,800 manga books

At the check-in with light holographic technology introduced for the first time in the Hokuriku area, four figures, including a dinosaur, samurai solder, ninja, and a butler will welcome you. The hotel has a large bookshelf with 1,800 manga books, which hotel guests can freely enjoy. All guest rooms are equipped with a clothes-cleaning machine, the LG Styler.

Guest Room (Wi-Fi in all guest rooms and all guest rooms are nonsmoking) Total of 109 guest rooms





[Twin Room] The guest room is recommended for the use by couples, friends, and business use. It is nice and comfortable with a separate bathroom and toilet.

[Double Room] The room is equipped with a 160-centimeter wide double bed. The room can be used as a nice and comfortable large single room, and the room layout is easy to use for business guests. The bathroom is a unit bath.

Guest Room Type	Size	Capacity	Number of guest rooms	Bed type	Bed size	Rates/ per room
Double Room	16.95 m ²	1–2 guests	47 rooms	1 bed	160 cm x 195 cm	25,000-(2 adults in 1 room inclusive of tax and service fees)
Twin Room	20.67 m ²	1–2 guests	62 rooms	2 beds	110 cm x 195 cm	30,000- (2 adults in 1 room inclusive of tax and service fees)

Restaurant



Umito Sora -Local Japanese Sake and Tempuraapacity] 53 seats

- Breakfast: Japanese set menu
- Dinner: Seafood Izakaya Morning: 6:30 to 10:00

Lunch: Closed Dinner: 17:00 to 23:30 *Closed on Wednesday

*All pictures shown are for illustration purposes only

Henn na Hotel Komatsu Eki-mae



At the open space in front of the hotel, you can enjoy project mapping, which is one of the largest in the Sea of Japan side.

The first hotel in Komatsu City

where you can access 1,800 manga books

The hotel has a giant bookshelf with 1,800

anga books on the first floor, and guests ca

alls in the lobby represents the for

seasons of Hakusan

ely enjoy them. The punching alu

Project mapping performed by Komatsu City in front of the hotel can be enjoyed from the guest rooms. It is a 70-meter long and 10-meter wide large project mapping, of which size is the largest in the Sea of Japan side.



(as of April 2021)

Access

Great location, adjacent to JR Komatsu Station <Access by train> • Within a 30-second walk from JR Komatsu Station Within a 30-second walk from JR Komatsu Station <Access by car> Approx. a 10-minute drive from Hokuriku Expressway Komatsu IC <Access by plane> Approx. 12 minutes to Komatsu Station by Komatsu Bus from the Komatsu Airport/Approx. 1 minute walk from Komatsu Station. Approx. 15 minutes to Komatsu Station from Komatsu Airport by airport shutle bus, J minute walk from Komatsu Station. Approx. a 10-minute ride from Komatsu Airport to the hotel by taxi Approx. a 19-minute incension and the incension of t











Green World Hotels

Guam Reef Hotel



Located in the center of Guam, Tumon Japanese speaking staff are available for 24 hours

The hotel is located in Tumon, which is a 10-minute drive from Guam International Airport, the center of the shopping and entertainment district, and the perfect base to explore Guam. It is a tropical beachfront resort hotel with a white sand beach and an emerald green sea spreading out in front. Our friendly staff will provide all the guests with warm hospitality with high-quality attentive services.

Infinitive pool that looks infinitely connected to the ocean





finitely connected to and flowing into the ocean, you can enjoy beautiful sunsets in the evenings. We also recommend spending a nice relaxing ime in the whirlpool bath.

Extensive facilities inside the hotel



facilities, including a popular fashion boutique duty-free shop in Guam, Bon Voyage, a fitness studio, and a bilingual nursery school, Little Garden International School, where both English and Japanese are learned naturally.



The hotel has two towers: Beach Tower with its relaxing atmosphere and Infinity Tower with its great ocean view from all the guest rooms

Guest Room (Wi-Fi in all guest rooms and all guest rooms are nonsmoking) Total of 426 guest rooms

Tower	Guest Room Type	Size	Capacity	Number of guest rooms	Bed type	Bed size	Rates/ per room
	Ocean Suite Ocean Front	54.18 m ²	2–3 guests	13 rooms	2 beds	120 cm x 200 cm	750-(2 adults in 1 room inclusive of tax and service fees)
Beach	New Ocean Suite Ocean View	54.18 m ²	2–3 guests	5 rooms	2 beds	120 cm x 200 cm	\$750- (2 adults in 1 room inclusive of tax and service fees)
Tower	Japanese Suite Oceanfront	61.26 m ²	2-6 guests	14 rooms	2 beds with bedding	120 cm x 200 cm	\$750- (2 adults in 1 room inclusive of tax and service fees)
	Ocean Deluxe	27.44 m ²	2–3 guests	60 rooms	2 beds	120 cm x 200 cm	\$410- (2 adults in 1 room inclusive of tax and service fees)
	Beach Twin	27.44 m ²	2–3 guests	167 rooms	2 beds	120 cm x 200 cm	\$380- (2 adults in 1 room inclusive of tax and service fees)
	Infinity Corner King	33.55 m²	2–3 guests	9 rooms	1 bed	193 cm x 200 cm	\$430- (2 adults in 1 room inclusive of tax and service fees)
T 0 1	Infinity Ocean Front	33.55 m²	2–3 guests	30 rooms	2 beds	134 cm x 200 cm	\$430- (2 adults in 1 room inclusive of tax and service fees)
Infinity Tower	Infinity Oceanfront + Sofa Bed	33.55 m²	2–3 guests	22 rooms	2 beds	134 cm x 200 cm	\$430- (2 adults in 1 room inclusive of tax and service fees)
100001	Infinity Twin	33.55 m²	2–3 guests	105 rooms	2 beds	134 cm x 200 cm	\$420- (2 adults in 1 room inclusive of tax and service fees)
	Coral Suite	105.08 m ²	2–3 guests	1 room	2 beds	152 cm x 203 cm	\$1300- (2 adults in 1 room inclusive of tax and service fees)
							(As of April 2021



Restaurant

ternational Rica & Rico Vestern: Sango Bar lounge: Top of the Reef Beach side bar: Infinity Beach Club Pool side bar & BBQ: CXXI Pancake: Eggs'n Things obby lounge: Sand Dun

Banquet



Approx. 10 minutes by car from Guam International Airport 1317 Pale San Vitores Road Tamuning Guam 96913 TEL:+1 671-646-6881 URL:http://www.guamreef.com

Access



Green World Grand Nanjing





Flagship hotel of the Green World Group



Approx. a 1-minute walk from MRT Houshanpi Station Total of 92 guest rooms

Green World Taipei Station



Very close from the largest station in Taiwan, Taipei Station Approx. a 6-minute walk from MRT Taipei Main Station

Green World Sansui





A reasonable hotel with excellent transport links Approx. a 7-minute walk from MRT Songjiang Nanjing Station Total of 40 guest rooms



Great cost performance Approx. a 5-minute walk from MRT Ximen Station

Total of 109 guest rooms

Green World Mai - NanJing



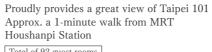


Total of 68 guest rooms

Green World NanGang

Approx. a 5-minute walk from MRT Songjiang Nanjing Station Total of 128 guest rooms

Green World SongShan





Gang Exhibition Center Approx. an 8-minute walk from MRT Nan Gang Station Total of 118 guest rooms

New World Hotel









Total of 116 guest rooms

A large hotel chain in Taiwan — all of the 14 hotels are located closed to MRT stations. Japanese is available at all the hotels, which offer satisfactory high quality service.

The Green World Hotel Group is a large hotel chain in Taipei. The hotels are located in both business districts and tourist areas. You can choose the best one depending on your travel purpose. All the hotels are located near MRT subway stations and convenient as a base for business and sightseeing. Free-of-charge Wi-Fi is fully available across the hotels.

Green World JianPei

Approx. a 5-minute walk from MRT Songjiang Nanjing Station

Green World ZhongXiao



Best location on the top of a central station in Taipei Approx. a 1-minute walk from MRT Zhong Xiao Dunhua Station Total of 150 guest rooms

Green World ZhongHua



One of the representative hotels in Ximen, a busy area with young people Approx. a 5-minute walk from MRT Ximen Station

Total of 202 guest rooms

Green World Triple Beds



A boutique hotel, all of whose guest rooms accept more than three guest Approx. a 12-minute walk from MRT Taipei Arena Station Total of 54 guest rooms

Green World Flora Branch



A budget hotel very close to Taipei Station Approx. a 5-minute walk from MRT Taipei Station

Total of 56 guest rooms

Green World Linsen



Simple-design hotel locatd on Linsen North Road

Approx. a 5-minute walk from MRT Zhongshan Elementary School Station Total of 80 guest rooms

Green World Mai - ZhongShan



Located in the center of ZhongShan area popular among Japanese tourist Approx. a 7-minute walk from MRT ZhongShan Station

Total of 62 guest rooms

*All pictures shown are for illustration purposes only